
Transform Your Pool:

A Comprehensive Guide to Pool Plastering & Remodeling

Provided by Paradise Pool Plastering - Serving the Greater Austin Area

Click Here to Learn More About Us





Introduction

Your pool is more than just a place to cool off on a hot day; it's a key feature of your home, a gathering spot for family and friends, and an investment in your property.

Over time, however, pools can begin to show signs of wear and tear. Cracks, stains, and rough surfaces can detract from the beauty of your pool and even pose safety risks.

This guide will walk you through the process of pool plastering and remodeling, helping you understand the benefits, options, and steps involved in transforming your pool into a stunning, functional oasis.

Why Replaster Your Pool?

Signs Your Pool Needs Replastering

As a pool owner, it's essential to recognize the signs that your pool may need replastering. Common indicators include visible cracks, rough textures that can scrape skin, discoloration or stains, and even peeling or chipping plaster.

4

These issues not only affect the appearance of your pool but can also lead to more significant problems if left unaddressed.

Benefits of Replastering

Replastering your pool provides several benefits beyond aesthetic improvement. A smooth, new plaster surface enhances the comfort of swimmers, reducing the risk of scrapes or injuries. Additionally, replastering can prevent leaks, improve the structural integrity of your pool, and extend its lifespan.

"

By choosing high-quality plaster materials, you ensure that your pool remains beautiful and functional for years to come.





Choosing the Right Finish

Plaster Types and Their Features


When it comes to replastering, not all finishes are created equal. The type of plaster you choose can significantly impact the appearance and durability of your pool. Popular options include Brands from NPT such as Quartzscapes and Stonescapes Mini Pebble or Brands from Universal Cement like Sparkle Quartz or Radiant Fusion, and traditional white plaster.

- Quartzscapes: This finish is known for its durability and resistance to chemical and UV damage. It comes in various colors, allowing you to customize the look of your pool.
- Radiant Fusion: This micro pebble with glass finish offers a luxurious, smooth texture and is available in a range of colors. It's particularly popular for its

- elegant appearance and longlasting performance.
- Traditional White Plaster:
 While more affordable and less textured, white plaster provides a classic, clean look but may require more maintenance over time and a shorter lifespan.

Customization Options

One of the exciting aspects of replastering is the opportunity to customize your pool's finish. You can choose from a variety of colors, textures, and aggregate blends to create a unique look that complements your outdoor space. Whether you prefer a classic white finish or a more vibrant, colorful pool, there are options to match your vision.



Remodeling Options

Beyond replastering, there are several remodeling options available to enhance your pool's overall appearance and functionality.

Tile Replacement

Tiles are a critical component of your pool's design, contributing to its aesthetic and durability. Over time, tiles can crack, fade, or become outdated. Replacing your pool tiles with modern options can drastically improve its look. You can choose from various materials, such as porcelain, glass, or stone, to achieve the desired style. Whether you want a sleek, modern look or a natural, earthy vibe, new tiles can transform your pool. And there is no better time to do it than at the same time as your replaster project.

Coping Enhancements

Coping—the material that surrounds the edge of your pool—serves both functional and aesthetic purposes. It protects the pool structure and provides a safe, comfortable surface for swimmers to sit or walk on. Upgrading your coping can enhance the pool's appearance and safety. Options include stone, brick, or concrete, each offering different styles and benefits. By selecting the right coping, you can create a seamless transition between your pool and the surrounding deck or landscape.

Decking Upgrades

The pool deck is another area where remodeling can make a significant impact. Whether you want to expand the deck, replace old materials, or add new features, upgrading your pool deck can improve the overall functionality and appeal of your outdoor space. Popular decking materials include pavers, stamped concrete, and natural stone. Additionally, you might consider adding elements like a fire pit, outdoor kitchen, or lounge area to create a complete backyard oasis.

Click Here for More Product & Finish Options



The Remodeling Process

Understanding the remodeling process can help you prepare for the project and set realistic expectations.

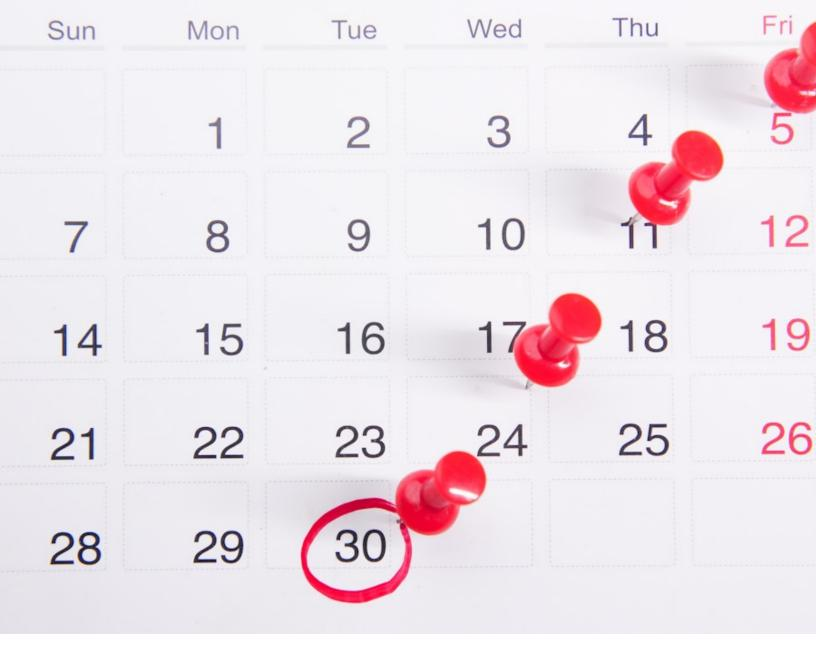
Pre-Project Preparation

Before any work begins, there are steps you should take to prepare your pool area for remodeling. This might include removing furniture, securing loose items, and ensuring easy access for workers and equipment.

Project Phases

- Initial Consultation and Design: The process begins with a consultation where you'll discuss your vision, budget, and timeline. We will provide design options and recommendations based on your needs.
- 2. **Demolition and Surface Preparation**: Once the design is finalized, the existing pool

- surface is removed, and any necessary repairs are made to the pool's structure.
- 3. Installation of New Materials:
 After preparation of the pool shell, the new coping, tile, and new surface, or decking materials are installed according to the agreed-upon design.
- 4. Final Inspection and Finishing Touches: The project concludes with a thorough inspection to ensure everything meets your expectations. Any final adjustments or clean-ups are made before you can enjoy your newly remodeled pool.



Timeline Considerations

"

The timeline for a pool plastering and remodeling project can vary depending on the scope of work.

Replastering typically takes a week to two weeks. Weather conditions, material availability, and other factors can also affect the timeline.

We will provide an estimated timeline during the initial consultation, allowing you to plan accordingly.



Why Choose Paradise Pool Plastering?

Selecting the right contractor is crucial to the success of your pool remodeling project. Paradise Pool Plastering offers several advantages that set us apart.

Experience and Expertise

With over two decades of experience in the Central Texas area, Paradise Pool Plastering has a proven track record of delivering high-quality results. Our team of skilled professionals are well-versed in the latest techniques and materials, ensuring your pool receives the best care possible.

Client Testimonials

Satisfied customers are the best testament to a company's quality. Paradise Pool Plastering has received numerous positive reviews from clients who appreciate our attention to detail, customer service, and exceptional craftsmanship. These testimonials provide peace of mind, knowing that your pool is in capable hands.

Case Studies

In addition to testimonials, Paradise Pool Plastering can showcase case studies of past projects. These examples highlight the company's ability to handle various challenges and deliver beautiful, lasting results. Whether it's a simple replastering job or a complete pool remodel, our portfolio demonstrates their expertise and commitment to excellence.

Quality Assurance

Paradise Pool Plastering is committed to using only the highest quality materials and employing best practices in every project. This commitment to quality ensures that your pool will not only look great but also stand the test of time. From the initial consultation to the final inspection, we prioritize customer satisfaction and strive to exceed expectations.

In House Benefit - Paradise Does 100% of the Work

Paradise Pool Plastering benefits from inhouse work by ensuring quality control, seamless service integration, cost efficiency, and consistent timelines. This approach allows for direct oversight of all project phases, enhancing customer service through better communication and quicker issue resolution, while also leveraging our specialized expertise for tailored pool remodels. This strategy not only potentially reduces costs but also speeds up project completion, ensuring high standards and client satisfaction from start to finish

Click Here to See Our Work!

Residential Pool Remodeling

"

Paradise Pool Plastering will make your backyard dream a reality.

Renew your pool with a wide range of interior pool finishes or add any number of impressive features such as unique rock formations, custom lighting, sheer descent waterfalls, or even a new Baja Shelf.

Complete the look with custom decking that surrounds your pool with one of many economical solutions. We offer custom deck coatings, stamped concrete, Kool Deck repair, concrete pavers, or custom travertine installs.

Let Paradise Pool Plastering turn your outdated backyard pool into the resort-style pool you always wanted. Our team has experience remodeling pools in Austin and the Central Texas area.

Click Here to Learn How We Can Help Upgrade Your Residential Pool

How Can We Upgrade Your Pool?



Renew Your Backyard Paradise

Transform your backyard paradise with a beautiful makeover including new equipment, finishes, and automation.



Baja Shelf

Create a place to lounge by adding a Baja Shelf to your swimming pool.



Custom Tile Border

Waterline pool tile provides a stunning focal point for your swimming pool. Add appeal to your pool design with custom tile.



Travertine Coping & Stacked Stone

Enhance the beauty of your swimming pool with travertine and stacked stone.



Interior Pool Finish

Create a striking look by maximizing your pool's interior surface with high-quality colored finishes.

Commercial Pool Remodeling

"

Our Employees Industry Experience is Unmatched

When performing work we have crew supervisors present at all times. The experience of our employees is unparalleled in the industry, with a majority of our staff with years of experience.

We are committed to maintaining a clean work site throughout an entire project, not just upon completion. While issues are rare, if an issue were to occur on a project, we will be out to your facility or job site within 24 hours to resolve it.

Click Here to Learn How We Can Help Upgrade Your Commercial Pool

How Can We Upgrade Your Commercial Pool?



Renew Your Spa

Update your current spa with a beautiful makeover including new equipment, finishes, and automation.



Bringing pool up to code

We can ensure your pool is safe and ready to enjoy!



Custom Tile Border

Waterline pool tile provides a stunning focal point for your swimming pool. Add appeal to your pool design with custom tile.



Travertine Coping & Stacked Stone

Enhance the beauty of your swimming pool with travertine and stacked stone.



Interior Pool Finish

Create a striking look by maximizing your pool's interior surface with high-quality colored finishes.



Maintenance Tips for Your New Pool Finish

Once your pool has been replastered or remodeled, proper maintenance is essential to preserve its beauty and functionality.

Post-Plastering Care

After the plastering is complete, it's crucial to follow specific care instructions during the initial curing period. This typically involves monitoring and adjusting the pool's water chemistry, brushing the plaster surface to remove dust, and running the filtration system continuously to ensure proper circulation. Following these steps will help the plaster cure properly and prevent common issues like scaling or discoloration.

Ongoing Maintenance

Regular maintenance is key to keeping your pool in top condition. This includes routine cleaning, balancing the water chemistry, and inspecting the pool's surface for any signs of wear or damage. By staying on top of these tasks, you can extend the life of your new plaster and keep your pool looking pristine.

Seasonal Tips

In addition to routine maintenance, there are specific steps you should take depending on the season. For example, winterizing your pool involves lowering the water level, and covering the pool to protect it from freezing temperatures. In contrast, preparing your pool for summer might include a thorough cleaning, checking the filtration system, and ensuring the water chemistry is balanced.



As you consider a pool plastering or remodeling project, you may have questions about the process, costs, or other aspects. Here are some common questions and answers:

How long does replastering take?

Typically, the process takes a week to two weeks, depending on weather conditions and the size of the pool.

What are the best times of year for remodeling?

Remodeling can be done year-round, but fall and winter are ideal due to milder temperatures.

Cost

What is the average cost of replastering?

Costs vary based on pool size and materials but with prices that start at a few thousand dollars, we are able to accommodate most budgets with top quality work.

Warranty Information

What kind of warranty is offered?

Warranties typically cover material and workmanship defects for 7 to 10 years, depending on the finish and contractor. Some materials offer a manufacturer lifetime warranty as well.

Click Here For More FAQ's

Click Here to Contact Us!

CONTACT US



Inspiration Gallery

Contact Us

Ready to transform your pool? Here's how to get started with Paradise Pool Plastering:

Getting a Personalized Quote

The first step in your remodeling journey is to request a personalized quote. Paradise Pool Plastering offers free consultations where you can discuss your vision and receive an accurate estimate tailored to your project.

Consultation Process

During the consultation, a Paradise Pool Plastering expert will assess your pool, listen to your needs, and provide recommendations based on your budget and

Paradise Pool Plastering will provide you with an estimate based on your project needs. They will discuss design options and provide detailed recommendations. Once you approve the design, our team will begin work, and you'll be on your way to enjoying a beautifully remodeled pool.

Whether you're looking to replaster, upgrade tiles, or redesign the entire pool area, Paradise Pool Plastering is here to help every step of the way. Contact us today to start your pool transformation journey!

Click Here to See Our Work

Contact Us For a Custom Quote

About Us

Paradise Pool Plastering is a 2nd generation, family-owned business.

Brendan Norris grew up in the business from a young age. When his father passed away, Brendan bought the business from his mother.

"

Over 400 families a year trust Paradise Pool Plastering with their pool & spa remodeling needs.

Whether you're an architect, pool builder, service company, commercial pool manager, or homeowner, we can simplify the process of selecting your pool finish.

We'd love to help your family this year!

Click Here to Learn More About Us!

Click Here to Start the Conversation!

